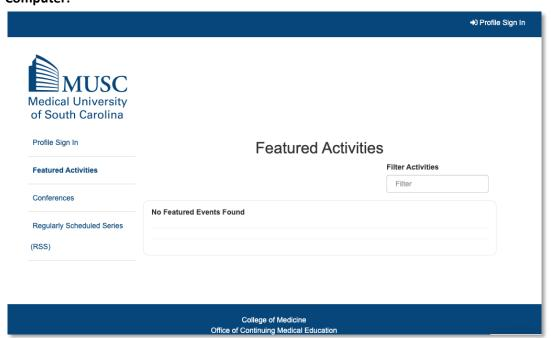
CME Tracker for Attendance


You have two options when claiming attendance credit with CME Tracker: the Online Portal (via a SmartPhone browser or a computer) or the texting feature. Note: You have 7 days to claim credit for attending each activity.

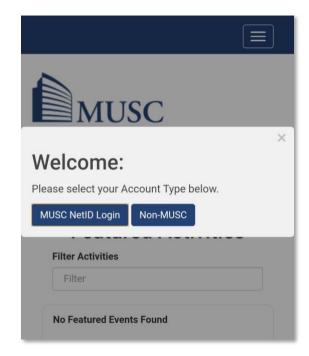
Online Portal:

- 1. Go to: https://cmetracker.net/MUSC (MUSC must be capitalized)
- 2. In top right menu, click **Sign In** to sign in with MUSC NetID and password **Computer:**



Phone:

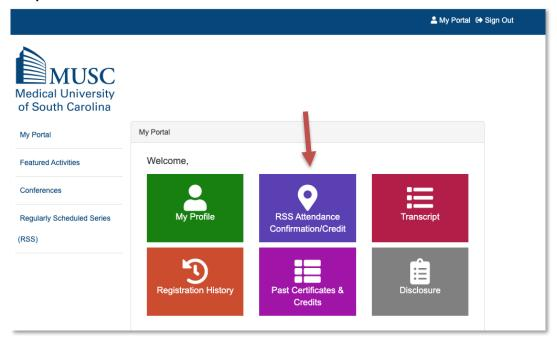




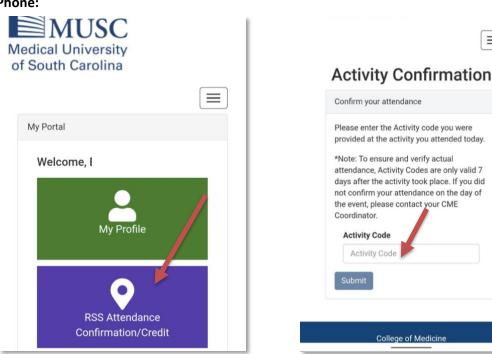
3. Under RSS Attendance Confirmation/Credit section and enter the Activity Code XXXXXX (code will be provided by your activity coordinator).

 \equiv

Computer:



Phone:



Texting Option:

4. Text Attend XXXXXX (code will be provided by your activity coordinator) to 843-350-5073

Setting Up Texting Option:

- Send a text to (843) 350-5073 with just your Email Address that is connected to your existing Online Profile.
 This will create a text account and connect your responses to your profile. If you are receiving this email, you should have a profile in the CME system. Please use your full MUSC email address, not your NetID@musc.edu.
- 2. Once you receive a reply that your account has been found, you can now begin using the Text Messaging service. Save this number in your phone.